Street to Scale

Tackling structural inequalities to find the innovators in every community.



Communities, Design and Psychology

Street to Scale: ideas from communities



Owls Champions Problem Solving Booths Prep and Setup Guide



BASICS LIST FOR A NON - FREESTANDING BOOTH (in front of a wall or similar place where you can fixyour signs etc.)-

2x chairs (folding camping type or borrowed from local shops/businesses).

 $\textbf{3x} \ \text{flat square pieces of cardboard box card}$

1x good pair of scissors

1x Thick Black Sharpie or similar black marker pen *a thick square or chisel ended one*

1x Roll of gaffa tape and/or 1x roll clear sellotape

FOR FREESTANDING BOOTHS IN ADDITION TO THOSE THINGS YOU WILL NEED;

2x 6ft/2meter poles (broom handles or bamboo canes -see below)

1x pack B&Q garden bamboo canes, but any around 6 feet / 2 meters in length

available at B&Q here: http://bit.ly/2rPRmpC (length= 1.84 metres, price = £3.97 for 10)

2x Metro or similar free paper to pack the sign stands into water pack bases (see below).

2x 6packs (12 bottles total) of 1.5/2 litre bottles of water (still wrapped in their plastic ideally).

1x Champion Kit PDF printed on standard A4 paper, ideally printed in colour. We can email the PGF to you

1x roll of household string
1x pack of wooden clothes pegs

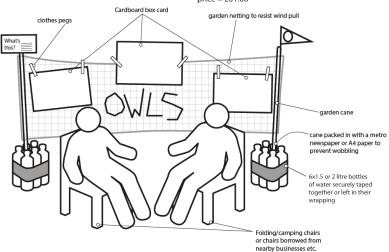
1x fruit cage netting- at least 2x4m

(available eBay http://ebay.eu/2tEZn2a

£5.75 for 2mx4m sheet).

Also B&Q at www.DIY.comGreen HDPE wire mesh (width 2m, length 3meteres- code 5397007145687 price = £01.08

Freestanding Booth Setup Guide:





Are we OK London?

Thrive LDN: towards happier, healthier lives.

Join the conversation #OKLDN @ThriveLDN



The journey so far



We came up with an idea at our ideas picnic to explore London through it's buses. We've only chosen our starting point. Where we get on and off throughout the day is for us to decide on the day!

ESSENTIALS



Oyster or Freedom Pass



Sunblock



Packed Lunch

ADDITIONAL INFORMATION

Departure will be at 10am prompt, please arrive at least 15minutes early to ensure we don't leave without you!

If you don't have a Freedom Pass then please bring your Oyster Card. We will cover the cost of a bus pass.


There is no end time to this event, you can stay for as little or as long as you like.

No prior booking is necessary, you need only turn up.

The bus crawl will be for carers only on this occasion.

For further information please contact Caroline on 020 7428 8950 or email caroline@camdencarers.org.uk

Street to Scale Citizens Bank



First Problem Solving Booth

https://youtu.be/yuOkn-EpC8c

Design Thinking+



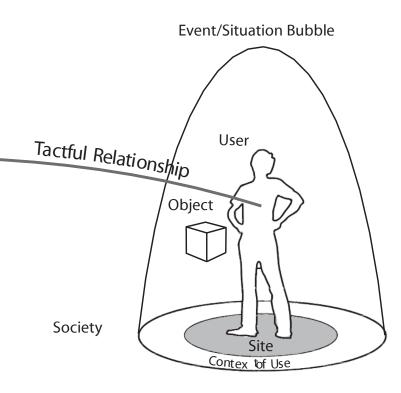
Attempt to shift "create new thinking by design" for deeper social and cultural Change.

CPi Studio



How do we understand people?





Contemporary Culture



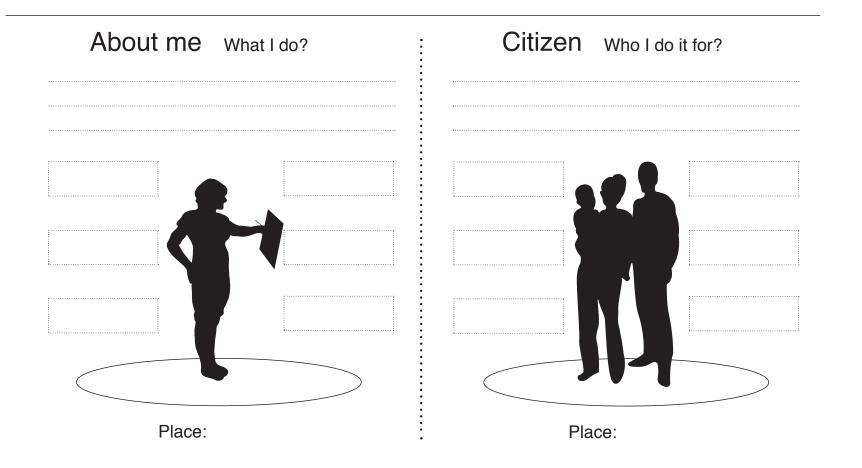






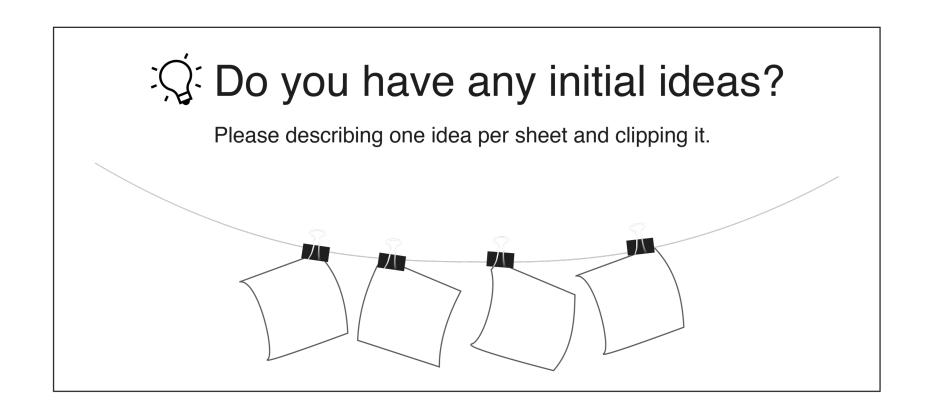
Who-Where-What

Make a map of your situation



Project identification

Is there something you could do that would change somthing for the better?





Please try to express your ideas in any kinds of ways what you prefer. (text, sketches, etc.)

Group	 	
Your name	 	
Who is it for?		

	_
-()-	IDEAS
()	\square \square \square \square \square
- (-	IDLAU
/ 🗁	

Please try to express your ideas in any kinds of ways what you prefer. (text, sketches, etc.)

Group	
Your name	
Who is it fo	1?

Group information

Step 1

In your group explore the idea through making a scenario (15 minutes)



Step 2

'Even better if': Develop and expand your idea. (15 minutes)



Step 3

We will flim your scenario on mobile phone. (One person is the narrator.)

More information

www.owls.org.uk

Twitter Owls_org

#street2scale

Thank you

www.owls.org.uk

Twitter Owls_org

#street2scale

Dr Nina Browne - Owls,
Lisa Clarke - Owls / Camden LA,
Yasmine Ashcroft - Clinical Psychology
Abdi Ali - Community activist
Bea Herbert - Community Activist
Professor Mike Waller – Goldsmiths University
Jin Young Lee- Social Innovation and Design