RUNNING HEAD: SUPERIOR DISEMBEDDING IN ASD

SUPERIOR DISEMBEDDING IN CHILDREN WITH ASD:

NEW TESTS USING ABSTRACT, MEANINGFUL, AND 3D CONTEXTS

Ruth Van der Hallen<sup>1, 2, 3, 4</sup>, Rebecca Chamberlain<sup>1, 5</sup>,

Lee de-Wit<sup>5</sup>, Johan Wagemans<sup>1, 3</sup>

(1) Laboratory of Experimental Psychology, Department of Brain and Cognition, KU Leuven, Belgium

(2) Child and Adolescent Psychiatry, Department of Neurosciences, UPC-KU Leuven, Belgium, (3)

Leuven Autism Research (LAuRes), KU Leuven, Belgium, (4) Cognitive Aspects of Psychopathology,

Department of Psychology, Education & Child Studies, Erasmus University Rotterdam, Rotterdam,

3062 PA, The Netherlands; (5) Institute of Continuing Education, Madingley Hall, University of

Cambridge, UK; (6) Cognition and Language Sciences, Chandler House, University College London,

UK.

This research was funded by a Methusalem grant awarded to Johan Wagemans by the Flemish

Government (METH/14/02). Conflict of interest statement: No conflicts declared.

Correspondence concerning this article should be addressed to Ruth Van der Hallen, Cognitive Aspects

of Psychopathology, Department of Psychology, Education & Child Studies, Erasmus University

Rotterdam, Rotterdam, 3062 PA, The Netherlands, E-mail: vanderhallen@essb.eur.nl

Since its initial development, the Embedded Figures Test (EFT) has been used extensively to

measure local-global perceptual style. However, little is known about the perceptual factors that

influence target detection. The current study aimed to investigate disembedding in children with and

without ASD, aged 8-15y, using the newly developed, stimulus-controlled L-EFT, M-EFT and D-EFT.

Firstly, results revealed superior disembedding for children with ASD, irrespective of the type of target

or embedding context, although the ASD group took more time in both the M-EFT and D-EFT.

Secondly, the number of target lines continuing into the context proved more of a hindrance for the

controls. Taken together, these findings provide strong evidence to support the notion of superior

disembedding in ASD.

Keywords: autism spectrum disorder (ASD), EFT, L-EFT, disembedding, perceptual organization

Author e-mail: vanderhallen@essb.eur.nl

# SUPERIOR DISEMBEDDING IN CHILDREN WITH ASD:

NEW TESTS USING ABSTRACT, MEANINGFUL, AND 3D CONTEXTS

Since its initial development, the Embedded Figures Test (EFT) has been used extensively to measure local-global perceptual style. However, little is known about the perceptual factors that influence target detection. The current study aimed to investigate *disembedding* in children with and without ASD, aged 8-15y, using the newly developed, stimulus-controlled L-EFT, M-EFT and D-EFT. Firstly, results revealed superior disembedding for children with ASD, irrespective of the type of target or embedding context, although the ASD group took more time in both the M-EFT and D-EFT. Secondly, the number of target lines continuing into the context proved more of a hindrance for the controls. Taken together, these findings provide strong evidence to support the notion of superior disembedding in ASD.

Autism spectrum disorder (ASD) is a neurodevelopmental condition, affecting approximately 1% of the population. It is best characterized by deficits in social communication and interaction, as well as restricted, repetitive patterns of behavior or interest, including atypical responses to sensory input or unusual interest in sensory aspects of the environment (DSM 5; American Psychiatric Association, 2013). For over three decades, researchers have been investigating to what extent individuals with ASD present with atypical perceptual organization compared to typically developing individuals (Evers, Van der Hallen, Noens, & Wagemans, 2018).

Perceptual organization, as defined by Palmer (1999), is "the process by which the bits and pieces of visual information that are available at the retinal image are structured into the larger units of perceived objects and their interrelations" (p. 255). As a result, the incoming sensory information does not appear to us as a collection of disjointed sensations, but gives rise to a particular organization of spontaneously combined and segregated objects (Wagemans, 2018; Wagemans et al., 2012). The main prerogative is that one will *see the forest before the trees*, and be able to discern the overall pattern or global picture first, prior to perceiving the underlying mass of individual elements or details.

Individual differences in perceptual organization have long been ignored in the majority of studies. In the last decade or so, however, this has become an important topic of research (for a recent overview, see de-Wit & Wagemans, 2015). The working assumption is that all individuals are characterized by a distinct **perceptual profile**, with variable degrees of a more global or a more local perceptual bias, notwithstanding our general tendency to *see* in terms of the wholes rather than the parts. Such individual differences, influencing perceptual and cognitive functioning, have been revealed with regard to expertise, culture and psychopathologies. For instance, researchers have revealed enhanced local visual processing in artists and musicians (Chamberlain, McManus, Riley, Rankin, & Brunswick, 2013; Drake & Winner, 2011; Stoesz, Jakobson, Kilgour, & Lewycky, 2007) or a reduction in global bias in remote cultures a result of reduced exposure to urbanized environments (Caparos et al., 2012).

**Shah and Frith** (1983, 1993) were the first to publish results suggestive of a distinct perceptual profile for individuals with ASD, namely enhanced local and reduced global visual processing in individuals with ASD. Ever since Shah and Frith put this idea forward, the interest in perceptual organization in individuals with ASD has grown tremendously (for a review, see Simmons et al., 2009).

Unfortunately, evidence remains mixed and results often seem to contradict each other. The most common visuo-spatial paradigms used to investigate atypical local-global visual processing in individuals with ASD rely on the use of hierarchical letters or figures, block designs, visual illusions, or embedded figures tests.

The original **Embedded Figures Test (EFT)** was developed by Witkin and colleagues (1971). The test consists of cards depicting images made up of lines in which simple geometrical shapes are embedded, which the participant is asked to locate as quickly as possible. The target shapes become difficult to detect by incorporating them in an embedding context that forms a strong configuration. As a result, the configuration (or whole Gestalt) tends to dominate perception and the target shape seems to be hidden or become "embedded" within the context (Goodenough & Witkin, 1977). Witkin proposed the EFT as a measure of **field-(in)dependence**, terminology he used to refer to individuals who would present with a strong global or local bias (i.e., perception of an attribute or element dependent on or independent from the field around it, resp.) (Witkin, Dyk, Faterson, Goodenough, & Karp, 1962). The better one performs on the EFT (i.e., faster or more accurate disembedding), the more one qualifies as field-independent, as good performance indicates that contextual information can be discounted in order to focus on the local elements of the visual field. Since its initial development, Witkin's EFT (1971) has been used extensively in research on individual differences, particularly in the study of local versus global perceptual styles, both with regard to typical development and different clinical populations (e.g., Cribb, Olaithe, Di Lorenzo, Dunlop, & Maybery, 2016; de-Wit & Wagemans, 2015; Milne & Szczerbinski, 2009; Panton, Badcock, & Badcock, 2016). Adapted versions of the EFT for preschool children were made available as well (i.e., the Children Embedded Figures Test or C-EFT; Karp & Konstadt, 1963).

While past use of the EFT and other visuo-spatial paradigms seems to suggest the EFT is a good paradigm to measure individual differences in local-global visual processing, intelligence, or executive functioning (Goodenough & Karp, 1961; Richardson & Turner, 2000; Roberge & Flexer, 1981), recent research has indicated that *disembedding*, typically measured by the EFT, constitutes an independent factor or ability. In 2009, **Milne and Sczcerbinski** published an extensive investigation of the factorial structure of individual differences in local and global processing. Their vast set of tasks, administered

to 90 typically developing individuals, included the Group Embedded Figures Test (G-EFT), a block design task, a hidden patterns test, a Gestalt completion test, a copying test, the VSOP silhouettes, a spot-the-difference task, the Rey Osterrieth Complex Figure, a Navon task, the Muller-Lyer illusion, a visual search task, several Kanizsa illusory surfaces and impossible figures, the good form test, and a global coherent form and motion task. Interestingly, their inter-task correlation matrix revealed a surprisingly diffuse pattern of correlations and a factor analysis revealed no more than two distinct, meaningful factors: a *disembedding* factor (which included the block design task and the G-EFT) and a global bias factor (which included two distinct conditions of the Navon task). From this, the authors concluded that the construct of local and global visual processing may be marred by conceptual and terminological inconsistencies. In contradiction with the prevailing assumption that all so-called local-global paradigms are measuring one and the same construct, their results showed very little common variance within the set, expect for the two distinct factors, the *disembedding* and *global bias* factor, that were revealed by the factor analysis.

More recently, additional questions have been raised with regard to the **EFT stimulus sets** (and its variants like the C-EFT or the G-EFT). Although popular in use, very little is actually known about the perceptual principles that underlie these stimulus sets, and, unsurprisingly, stimulus control is lacking. Visual inspection of Witkin's embedded figures suggests that the target shapes were embedded within the context, while keeping a number of perceptual factors such as closure or symmetry in mind. However, the actual factors used to embed the target shapes were not explicitly manipulated nor discussed, rendering it unclear to what extent and in what way different perceptual factors may influence the perceived embedding. To remediate these problems, de-Wit and colleagues developed the **Leuven-Embedded Figures Test** (L-EFT; de-Wit, Huygelier, Van der Hallen, Chamberlain, & Wagemans, 2017) a well-controlled and parameterized stimulus set, made freely available to others. The L-EFT manipulates a number of factors pertaining to the target shape (i.e., complexity, symmetry and closure), while also controlling the embedding context (i.e., manipulating the number of continued target-lines, controlling the total number of lines present in the context). Manipulating the number of continued target-lines in the context or degree of good continuation, arguably the most essential manipulation of the set, was motivated by Rao and Ballard's (1999) predictive coding account of *end-stopping*. End-

stopping is a property of particular neurons in the primary visual cortex that fire in response to an edge *ending* at a particular point in space corresponding to the cell's receptive field (and will not fire when that edge is continued into a longer line). The suggestion is that the detectability of individual line segments in the EFT (and the perceptual availability of those line segments to form the target shape) is reduced when these are seen as belonging to longer lines (i.e., those in the embedding context).

In addition to the L-EFT, which comprises the core set of EFT stimuli, de-Wit and colleagues developed **two modified versions** each focusing on a particular aspect related to EFT, the Meaningful-Embedded Figures Test (M-EFT) and the Three-dimensional Embedded Figures Test (D-EFT). The M-EFT is an adaptation of the L-EFT in which the embedding contexts within which participants must locate a target shape are either meaningful (they represent real objects) or non-meaningful (they represent nonsense objects composed of the same parts as the meaningful objects, see Figure 1). The D-EFT is an adaptation of the L-EFT in which the embedding contexts within which participants must locate a target shape are either rendered in a 2D or 3D manner (see Figure 2). Previous research has validated all three tasks, as well as their test-retest reliability, administering all three tasks to large groups of typically developing individuals (and in part, to individuals with distinct drawing expertise) (Chamberlain, Van der Hallen, Huygelier, Van de Cruys, & Wagemans, 2017; Chamberlain & Wagemans, 2015; de-Wit et al., 2017; Huygelier, Van der Hallen, Wagemans, de-Wit, & Chamberlain, 2017). However, none of these three tasks have yet been evaluated in relation to disembedding abilities in **individuals with ASD**.

The ability to *disembed* visual information or focus on local aspects of the visual field regardless of the (global) context within which it is embedded has been widely investigated in individuals with ASD using the using the EFT, C-EFT or G-EFT (for recent meta-analyses, see Muth, Hönekopp, & Falter, 2014; Van der Hallen, Evers, Brewaeys, Van den Noortgate, & Wagemans, 2015). Of all popular visuo-spatial tasks, the EFT has gained interest due to its potential to reveal *superior* performance (rather than *impaired* performance) for individuals with ASD. However, studies using EFT to test local–global visual processing in individuals with ASD have produced mixed results, either revealing similar (e.g., Bölte, Holtmann, Poustka, Scheurich, & Schmidt, 2007; Brian & Bryson, 1996; Chen, Lemonnier, Lazartigues, & Planche, 2008; Damarla et al., 2010; Edgin & Pennington, 2005; Spencer et al., 2012),

enhanced (e.g., Brosnan, Gwilliam, & Walker, 2012; de Jonge, Kemner, & Van Engeland, 2006; Falter, Plaisted, & Davis, 2008) or diminished (e.g., Burnette et al., 2005; Edgin & Pennington, 2005) performance for individuals with ASD compared to typically developing (TD) individuals, and/or atypical activation patterns using imaging techniques (e.g., Damarla et al., 2010; Spencer et al., 2012). All previous investigations have used the EFT, C-EFT, G-EFT or a personal, slightly modified EFT, meaning none have used an embedded figures test of which the stimulus features were systematically manipulated and controlled. However, investigating what stimulus features determine one's disembedding abilities might be particularly potent in relation to individuals with ASD, as previous research has revealed the particular effect that differences in stimulus features can have, both in relation to EFT as well as in relation to other tasks, such as visual search or multiple object tracking (Almeida, Dickinson, Maybery, Badcock, & Badcock, 2010b, 2010a, 2013; Evers et al., 2014; Van der Hallen et al., 2016; Van der Hallen, Evers, de-Wit, et al., 2015). Without such investigation, it remains unclear what aspects of embedding drive the perceptual advantage sometimes observed (or inferred) in individuals with ASD. Is the advantage related to good continuation between target-lines and background-lines? Does the meaningfulness or three dimensionality present in some of the original EFT displays aid or hinder performance in individuals with ASD (and to what extent this differs from what happens in TD individuals)? If individuals with ASD are less likely to see or interpret the embedding context as a meaningful whole, it may make it easier for them compared to TD individuals to locate the embedded target regardless of the context (Happé & Frith, 2006; Mottron, Dawson, Soulieres, Hubert, & Burack, 2006; Van der Hallen, Evers, Brewaeys, et al., 2015). A reduced tendency to see things in terms of their respective wholes, i.e., reduced global processing, may aid or push a more locally-oriented processing style, helpful in detecting search targets. Similar reasoning has been used to explain the fact that segmentation of block designs does not provide as great of an advantage to individuals with ASD compared to typically developing controls (Shah & Frith, 1993).

The **aim of the current study** was to investigate disembedding in children with and without ASD, using the newly developed L-EFT as well as the M-EFT and D-EFT, evaluating the impact of meaningfulness and three dimensionality in relation to disembedding. Therefore, we administered the L-EFT, M-EFT and D-EFT to a group of children, aged 8-15y, with ASD as well as a matched group of

typically developing children. Previous research with the L-EFT, M-EFT and D-EFT in typically developing adults has revealed that good continuation and symmetry affect disembedding performance (lower accuracy, slower response times), and overall performance is influenced by the structure of the embedding context (better performance for 3D or meaningful trials compared to 2d or non-meaningful trials) (Chamberlain et al., 2017; de-Wit et al., 2017). Based on these results and all beforementioned EFT research in individuals with ASD, several predictions were formulated. Across both groups, it was predicted that (1) overall performance would be best for the L-EFT, followed by the M-EFT and then D-EFT, (2) L-EFT performance would decrease per increase in the number of target-line continuations, and (3) M-EFT and D-EFT performance would prove strongest for meaningfulness or 3D contexts, compared to matched, non-structured embedding contexts, i.e., that it would prove easier to locate the target when one can easily grasp the gist or identify the structure compared to finding a similar target in an equally complex structure that is non-meaningful or 3D. Between groups, it was predicted that (1) L-EFT, M-EFT and D-EFT accuracy rates would be higher for the ASD group compared to the TD group, indicating stronger disembedding abilities in ASD, and (2) M-EFT and D-EFT performance would reveal a reduced effect of trial condition (i.e., meaningful vs. non-meaningful and 2D vs. 3D) for the ASD group compared to the TD group, indicating strong disembedding abilities in ASD irrespective of the embedding context or whole, as a result of a more locally-oriented processing strategy.

#### Methods

## **Participants**

The research protocol was administered to two groups of 8-to-15-year old children. All participants were Dutch-speaking and reported normal or corrected-to-normal vision. Demographic details of both groups, ASD and TD, can be found in Table 1.

The experimental group consisted of children with a formal clinical diagnosis of ASD according to DSM-IV-TR criteria (American Psychiatric Association, 2000) by a multidisciplinary team.

Recruitment was set up via the Autism Expertise Centre of the University Hospital in Leuven. ASD

diagnoses were re-evaluated within the research protocol using the Dutch version of the ADOS-2 conducted by a trained clinical psychologist (Gotham, Risi, Pickles, & Lord, 2006; Dutch version: de Bildt et al., 2009). ASD diagnoses were re-confirmed for all children with the new ADOS algorithm for DSM-IV/ICD-10. The comparison group consisted of TD children recruited via mainstream schools. Children with a first-degree family member with a developmental disorder or children with a known child psychiatric disorder (information gathered from parents) were excluded. Participants with and without ASD were group-wise matched based on intelligence, age and gender-ratio (see Table 1).

Intellectual abilities for all participants were estimated by administering an abbreviated version (Sattler, 2001) of the WISC-III-NL (Wechsler, 1992). ASD symptoms were evaluated using the Dutch version of the SRS-2 (Roeyers, Thys, Druart, De Schryver, & Schittekatte, 2011).

# Apparatus and stimuli

All stimuli were created using an open source drawing program (Scribus Open Source Desktop Publishing). For more details on the stimulus design, see de-Wit et al. (2017). Stimulus presentation and response registration were controlled using custom software written in C# developed in Visual Studio. All tasks were performed on a set of identical Dell Inspiron desktop computers with a 23-inch monitor.

The L-EFT consists of 64 3AFC-trials in which the participant is asked to find a pre-defined target. Each trial presents one of 16 unique target shapes, four types of context patterns presented for each target shape. All target shapes are simple geometric figures, differing in the number of line segments used for the shape (3, 4, 6 and 8 line segments), as well as whether the target shape was symmetric versus non-symmetric around its vertical axis, and formed an open versus closed shape. The number of target lines that continues into the embedding context varies per target shape across its four trials, from 0 lines to a maximum of lines equal to the number of target lines (for more details, see de-Wit et al., 2017).

The M-EFT consists of 64 trials and was constructed in a similar manner, following the same criteria and principles as the L-EFT. However, in addition to the manipulations as described for the L-EFT, the contexts within which participants must try and locate a target shape are either meaningful

(they represent real objects) or non-meaningful (they represent nonsense objects composed of the same parts as the meaningful objects). Care was taken to match meaningful and non-meaningful trials for total number of lines used and for the number of lines crossing through and extending from the target shape (Figure 1).

The D-EFT consists of 32 trials and was constructed in a similar manner, following the same criteria and principles as the L-EFT. However, in addition to the manipulations as described for the L-EFT, the contexts within which participants must try and locate a target shape are either completely 2D or represent 3D surfaces arranged in depth (e.g., parts of cubes and bricks). Again, care was taken to match 2D and 3D trials for total number of lines used and for the number of lines crossing through and extending from the target shape (Figure 2).

## Procedure

This study was approved by the ethical committee of the university hospitals UPC-KU Leuven and was incorporated within a larger series of studies on visual perception in individuals with ASD. Parent consent and child assent for each participant were obtained prior to testing. Participants were tested in a quiet and darkened room. Viewing distance was approximately 57 cm. No monetary compensation was provided; however, a small present was provided and transportation costs were reimbursed.

All participants completed the L-EFT, M-EFT and D-EFT. All participants completed the L-EFT first, while the order of the M-EFT and D-EFT was counterbalanced between participants. Each of the three tasks was followed by a break and one or two other unrelated tasks. Prior to starting with the actual test items, the participants completed an extensive step-by-step practice protocol with six practice trials, in which feedback was provided. Unfortunately, due to technical issues, not all D-EFT trials were collected as planned and part of the data of 4 participants was lost.

The L-EFT consisted of 64 trials that were presented in a randomized order. For each trial, a 3AFC matching-to-sample paradigm was used in which the participant was presented with the target (above) and three response options (below). Of these three response options, one contained the target,

and two were distractor contexts (see Figures 1 and 2). Participants had to choose which context contained the target as quickly and accurately as possible by clicking on the response alternative using the computer mouse. The stimuli were presented on the screen until the participant gave a correct response (no time limit). If they provided a wrong answer, visual feedback was given on their performance (a red square was shown around the chosen, incorrect alternative) and they were prompted to give a new response until they provided the correct answer. This procedure was put in place to ensure that participants would be motivated to actively find the target shape prior to providing an answer, reducing the likelihood of participants randomly guessing to advance through the task. The location of the correct context was varied randomly from trial-to-trial. The procedures for the M-EFT and D-EFT were identical to that of the L-EFT, except for the fact that the D-EFT only comprised 32 trials instead of 64 trials.

# **Data-Analysis**

Data-analysis was conducted using the general statistical software package SAS, Version 9.4 of the SAS System for Windows (*SAS University Edition*, 2013). All analyses were conducted on the accuracy and RT data of the first response only. An arc-sine transformation was performed on the mean accuracy rates. Subject was included as a random factor. Significance tests were conducted with a significance level of 5%. Post-hoc tests were Tukey-Kramer corrected.

#### **Results**

#### L-EFT

# **Speed-accuracy trade-off**

There was a moderate correlation between accuracy and reaction time for the L-EFT, r(39) = .372, p < .02, 95% CI [.06, .37]. Therefore, all analyses are performed on both accuracy rates and reaction time.

## **Accuracy**

A 2 x 4 repeated-measures mixed model analysis with *Group* as between-subject variable, *Proportion of Continued Lines* as within-subject variable, and accuracy as dependent variable revealed a main effect of *Group*, F(1, 34) = 14.40, p = .0006, a main effect of *Proportion of Continued Lines*, F(3, 102) = 77.00, p < .0001, and a significant two-way interaction effect of *Group* x *Proportion of Continued Lines*, F(3, 102) = 3.35, p = .02. Overall, the ASD group performed more accurately than the TD group (ASD: M = .88, SD = .20; TD: M = .77, SD = .25). Post-hoc Tukey-Kramer analyses revealed that, while performance of both groups decreased with an increased number of continued lines, differences between both groups, in favor of the ASD group, proved significant in the case of 2 or more continued lines (see Figure 3, t(102) = 3.67, p = .009; t(102) = 4.28, p = .001).

A 2 x 2 repeated-measures mixed model analysis with *Group* as between-subject variable, *Open* vs. *Closed Shape* as within-subject variable, and accuracy as dependent variable revealed a main effect of *Group*, F(1, 34) = 5.26, p = .03, in favor of the ASD group. No main effect of *Open vs. Closed Shape*, F(1, 34) = .01, p = .94, nor a two-way interaction effect of *Group* x *Open vs. Closed Shape*, F(1, 34) = 2.40, p = .13 was revealed.

A 2 x 2 repeated-measures mixed model analysis with *Group* as between-subject variable, *Symmetric vs. Non-symmetric Shape* as within-subject variable, and accuracy as dependent variable revealed a main effect of *Group*, F(1, 34) = 4.32, p = .05, in favor of the ASD group. No main effect of *Open vs. Closed Shape*, F(1, 34) = 1.18, p = .28, nor a two-way interaction effect of *Group* x *Open vs. Closed Shape*, F(1, 34) = .32, p = .58 was revealed.

#### RT

A 2 x 4 repeated-measures mixed model analysis with *Group* as between-subject variable, *Proportion of Continued Lines* as within-subject variable, and RT as dependent variable revealed a main effect of *Proportion of Continued Lines*, F(3, 102) = 101.15, p < .0001, and a significant two-way interaction effect of *Group* x *Proportion of Continued Lines*, F(3, 102) = 5.01, p = .003. No main effect of *Group*, F(1, 34) = 1.11, p = .30 was revealed. Post-hoc Tukey-Kramer analyses revealed no differences between both groups in the case of 0, 1 or 2 continued lines (ps > .98), while the ASD group

proved marginally significantly slower compared with the TD group in the case of 3 continued lines, t(102) = 3.11, p = .048.

A 2 x 2 repeated-measures mixed model analysis with *Group* as between-subject variable, *Open* vs. *Closed Shape* as within-subject variable, and RT as dependent variable revealed no main effect of *Group*, F(1, 34) = .97, p = .33, *Open vs. Closed Shape*, F(1, 34) = 1.70, p = .20, or interaction effect of *Group* x *Open vs. Closed Shape*, F(1, 34) = .02, p = .89.

A 2 x 2 repeated-measures mixed model analysis with *Group* as between-subject variable, *Symmetric vs. Non-symmetric Shape* as within-subject variable, and RT as dependent variable also revealed no main effect of *Group*, F(1, 34) = .97, p = .33, *Open vs. Closed Shape*, F(1, 34) = 4.20, p = .05, or interaction effect of *Group* x *Open vs. Closed Shape*, F(1, 34) = .09, p = .76.

#### M-EFT

## Speed-accuracy trade-off

There was a strong speed-accuracy trade-off, r(39) = .67, p < .0001, 95% CI [.45, .81]. Because a high error rate (PC < .90) precludes the use of the inverse efficiency score (Bruyer & Brysbaert, 2011), both accuracy and reaction time were submitted for further analysis.

#### Accuracy

A 2 x 2 repeated-measures mixed model analysis with *Group* as between-subject variable, *Condition* as within-subject variable, and accuracy as dependent variable revealed a main effect of *Group*, F(1, 35) = 20.53, p < .0001 and *Condition*, F(1, 35) = 31.73, p < .0001, as well as a significant two-way interaction effect of *Group* x *Condition*, F(1, 35) = 5.40, p = .03. Overall, the ASD group performed more accurately than the TD group (ASD: M = .81, SD = .15; TD: M = .61, SD = .15). Both participant groups performed more accurately on meaningful trials compared to non-meaningful trials, although this pattern of results was more pronounced for the ASD group compared to the TD group (see Figure 4).

RT

A 2 x 2 repeated-measures mixed model analysis with *Group* as between-subject variable, *Condition* as within-subject variable, and RT as dependent variable revealed a main effect of *Group*, F(1, 35) = 5.16, p < .03. No main effect of *Condition*, F(1, 35) = 4.02, p = .06, nor a two-way interaction effect of *Group* x *Condition*, F(1, 35) = 3.17, p = .08 was revealed. On average, the ASD group was about 400ms slower than the TD group (ASD: M = 3989, SD = 515; TD: M = 3561, SD = 671).

#### **D-EFT**

## **Speed-accuracy trade-off**

There was a strong speed-accuracy trade-off, r(38) = .65, p < .0001, 95% CI [.41, .80]. Because a high error rate (PC < .90) precludes the use of the inverse efficiency score (Bruyer & Brysbaert, 2011), both accuracy and reaction time were submitted for further analysis.

# Accuracy

A 2 x 2 repeated-measures mixed model analysis with *Group* as between-subject variable, *Condition* as within-subject variable, and accuracy as dependent variable revealed a main effect of *Group*, F(1, 30) = 10.09, p = .003. No main effect of *Condition*, F(1, 30) = 3.43, p = .07, nor a two-way interaction effect of *Group* x *Condition*, F(1, 30) = 1.33, p = .26 was revealed. The ASD group performed more accurately than the TD group (ASD: M = .63, SD = .21; TD: M = .41, SD = .15, see Figure 4).

## RT

A 2 x 2 repeated-measures mixed model analysis with *Group* as between-subject variable, *Condition* as within-subject variable, and RT as dependent variable revealed a main effect of *Group*, F(1, 30) = 6.11, p < .02. No main effect of *Condition*, F(1, 30) = 0.00, p = .99, nor a two-way interaction effect of *Group* x *Condition*, F(1, 30) = .49, p = .49 was revealed. On average, the ASD group was about 700ms slower than the TD group (ASD: M = 4277, SD = 930; TD: M = 3582, SD = 974).

# Reliability

To evaluate the reliability of each EFT, split-half correlations were calculated (Spearman-Brown correction applied) across conditions and groups. Reliability results are  $\rho = 0.76$  for the L-EFT,  $\rho = 0.93$  for the M-EFT and  $\rho = 0.88$  for the D-EFT, suggesting all three tasks show adequate reliability.

#### **Discussion**

In the **current study**, we aimed to investigate disembedding in children with and without ASD, using the newly developed L-EFT, M-EFT and D-EFT, controlling for the number of continued lines and evaluating the impact of meaningfulness and dimensionality in relation to disembedding. First of all, the results revealed superior performance for the ASD group compared to the TD group for all three embedded figure tasks. Regardless of the type of EFT context, participants with ASD were more accurate at identifying the target than the TD group. In the easier L-EFT, the group difference was around 10%; in the more difficult M-EFT and D-EFT the group difference was around 20%, both times in favor of the ASD group. Noteworthy however, the ASD group was somewhat slower than the TD group for both the M-EFT and D-EFT task. Secondly, while performance of both groups decreased when the number of continued target-lines increased, the increase in number of continued target-lines proved more of a hindrance to the TD group than the ASD group. The ASD group performed more accurately than the TD group in the case of 2 or more continued lines, while RT differences, with the ASD group performing slower than the TD group, were only significant in the case of 3 continued lines. Finally, while both groups performed more accurately on meaningful trials compared to non-meaningful trials, this pattern of results was more pronounced for the ASD group compared to the TD group. No such difference, nor any effects opposite this finding, were found in relation to RT. Taken together, these results reveal superior performance for the ASD group compared to the TD group, for all three embedded figure tasks, although some main effects on accuracy might be, in part, related to main effects in RT, and the result of a difference in the speed-accuracy trade-off.

Superior disembedding performance in individuals ASD has long been argued for. Ever since Shah and Frith's (1983) first report of atypical perceptual organization in individuals with ASD, which revealed children with ASD were better at detecting the embedded target shapes than controls, researchers have tried to replicate or explain these findings. A recent meta-analysis by Van der Hallen, Evers, Brewaeys et al. (2015) evaluated all existing EFT data in individuals with ASD and, to some surprise, found no overall group difference between individuals with ASD and TD individuals; not in terms of accuracy rates, nor in terms of RT. However, a meta-analysis by Muth et al. (2014), less rigorously controlled as that by Van der Hallen et al., did find a small, significant difference in EFT performance in favor of individuals with ASD (d = 0.26). Interestingly, Muth et al. identified the initial study by Shah and Frith as one of few outliers, revealing a larger than typical difference in favor of the participants with ASD. Both meta-analyses, however, agreed on the fact that their overall patterns of results were clouded by substantially large heterogeneity between studies, and both studies were unable to identify significant moderators of the effect (or lack thereof), such as the dependent variable (RT or accuracy) or participants age, gender or level of intelligence.

Interestingly, the current study, which used EFT tasks with improved stimulus control, found superior disembedding for individuals with ASD for all three tasks, regardless of the **embedding context**. Whether participants were presented with standard EFT contexts, meaningful vs. non-meaningful contexts or 2D vs. 3D contexts, participants with ASD were more accurate in finding the predefined targets compared to the TD participants. In addition to that, the number of target lines continuing into the context proved less of a hindrance for the ASD group compared to the TD group, in line with a more locally-oriented processing style. However, the ASD group took more time to find the predefined target, at least in the case of the M-EFT and D-EFT. Taken together, these findings provide evidence to support the notion of superior disembedding in ASD. The heterogeneity in previous EFT data in mind, these results suggest that the type of embedding context might not play a significant part, at least when context is manipulated while all other factors are controlled for (i.e., total number of lines, number of lines running through the target shape, type of targets, etc.). Rather, these results suggest the heterogeneity is due to other between-study differences, such as the memory load, the required executive functions, or participant characteristics (Huygelier et al., 2017). However, while care was taken to try

and mitigate the visual differences between the meaningful and non-meaningful contexts and the 2D and 3D contexts, we cannot rule out that any still uncontrolled factors, for instance the distribution of shapes in the contexts, may have had an effect on (the differences in) performance. Future research should attempt to control for any more remaining confounds to further help pinpoint any differences in performance between these different conditions.

While 3D contexts, as used in the D-EFT, had not been administered to individuals with ASD before, previous research by Brian and Bryson (1996) did investigate disembedding in individuals with ASD using both meaningful and non-meaningful contexts. Contrary to our findings, however, their results suggested meaningful contexts to be more difficult than non-meaningful context for both the ASD and TD group. Unfortunately, Brian and Bryson did not control for the stimulus features of their stimuli in the same way as was done for the L-EFT, M-EFT and D-EFT task. The difference in results, however, remains puzzling, as explanations for either findings have somewhat of an intuitive character to them. The results by Brian and Bryson, suggesting meaningful contexts are more difficult than nonmeaningful contexts, would suggest that when a target is embedded in a known structure, the structure is identified in terms of the whole it represents, not the constituent parts, making it more difficult to identify substructures and, as a result, more difficult to find the target. However, our M-EFT and D-EFT results, indicating that strong contexts (i.e., meaningful contexts or 3D contexts) are easier than nonmeaningful contexts, suggest it is easier to grasp the whole of the structure when the structure is meaningful or 3D, and then continue with a target-search, than is the case when the structure is equally complex but non-meaningful or 3D. This means that performance on the EFT represents more than the mere ability to ignore the global context, but also represents the ability of an individual to identify clues or strategies within the global context that will enable them to quickly identify the target. As suggested by Chamberlain and colleagues (2017), this would indicate that *embedding* occurs before disembedding: That is, organization of the context occurs before the individual constituents are processed and retrieved, reaffirming the primacy of global perceptual processing (Navon, 1977). The fact that the ASD group was generally more accurate than the TD group and was generally less affected by the type of context, suggests that the ASD group is less influenced by the type or way a target is embedded and is better at disembedding in general.

What do these findings imply with regard to arguments on local versus global perceptual organization in ASD? On the one hand, it seems simple: For all three EFT tasks used in the current study, superior performance for the ASD group compared to the TD group was revealed. This is particularly striking given the large heterogeneity in findings that have been revealed for EFT data in general. Regardless of the particular type of embedding context, when the stimulus features are controlled for, all three tasks yield similar group differences comparing individuals with ASD to typically developing individuals, suggestive of a stronger disembedding ability for individuals with ASD - or, as has been argued, strong local processing abilities (i.e., accuracy in finding a target). However, the ASD group had longer RTs than the TD group for both the M-EFT and D-EFT, suggesting a difference in speed-accuracy trade-off might be at play. Strong performance on the EFT has long been interpreted, not just as a reflection of disembedding abilities or field-(in)dependent cognitive styles, but also in relation to weak central coherence or enhanced local processing, especially with regard to individuals with ASD (e.g., Jolliffe & Baron-Cohen, 1997; Mottron et al., 2006; Ring et al., 1999; Shah & Frith, 1983). On the other hand, however, we have discussed how more and more research seems to indicate that *disembedding*, typically measured by the EFT, constitutes an independent factor or ability (e.g., Milne & Szczerbinski, 2009), and very little variance is shared with other so-called local-global tasks. Along those lines, recent studies (Chamberlain et al., 2017; de-Wit et al., 2017; Huygelier et al., 2017) evaluated to what extent L-EFT performance specifically, could be predicted by estimates of local/global perceptual styles, executive functions and general intelligence and compared L-EFT performance to the original Group-EFT (G-EFT; Witkin et al., 1971) to directly contrast the construct validity of both tasks, Taken as a whole, the results of these studies imply that disembedding performance is consistent across different forms of the EFT and represents an independent perceptual process separate from those involved in similar local-global tasks, intelligence, or executive functioning. Moreover, their results showed that inter-task correlations within the EFT were high but low between the EFT and the Navon task. Also, performance on the L-EFT and G-EFT transferred very little to other tasks, as the amount of variance in performance in the L-EFT and G-EFT explained by differences in EF and intelligence was low, 15% and 25% respectively (Huygelier et al., 2017). In addition, the correlation between the L-EFT and the G-EFT was only moderate, suggesting critical differences

between the new L-EFT and the previous G-EFT: the G-EFT proved more reliant on general task demands such as short term memory span than the updated and improved, more perceptual L-EFT. These results call into question the notion that EFT performance is representative of either a general perceptual or cognitive style, be it a tendency toward enhanced local perceptual processing, reduced global processing, weak central coherence or field independence, thereby supporting the factor analysis results of Milne and Szczerbinski (2009), who also suggested that disembedding was a discrete perceptual factor. Rather than being construed as a disadvantage, this should be considerate a strength for those wishing to study perceptual disembedding in isolation from more domain-general aspects of perceptual performance. This in mind, the results of the current study suggest superior perceptual disembedding in individuals with ASD – but make no claims regarding other local-global visual processing abilities that go beyond that.

#### **Conclusion**

In sum, the current study aimed to investigate disembedding in children with and without ASD, using the newly developed L-EFT, as well as the M-EFT and D-EFT, evaluating the impact of meaningfulness and three dimensionality in relation to disembedding. The results revealed overall superior performance for the ASD group compared to the TD group, for all three embedded figure tasks. Regardless of the type of EFT context, participants with ASD performed more accurately than their TD counterparts. However, the ASD group took longer finding the predefined targets in both the M-EFT and D-EFT, suggestive of a difference in speed-accuracy trade-off.

# **Compliance with Ethical Standards**

Funding: This study was funded by a Methusalem grant (METH/14/02). Conflict of interest statement: No conflicts declared. Ethical approval: All procedures performed in studies involving human participants were in accordance with the ethical standards of the institutional and/or national research

committee and with the 1964 Helsinki declaration and its later amendments or comparable ethical standards. Informed consent: Informed consent was obtained from all individual participants included in the study.

#### **rReferences**

- Almeida, R. A., Dickinson, J. E., Maybery, M. T., Badcock, J. C., & Badcock, D. R. (2010a). A new step towards understanding Embedded Figures Test performance in the autism spectrum: The radial frequency search task. *Neuropsychologia*, 48(2), 374–381. https://doi.org/10.1016/j.neuropsychologia.2009.09.024
- Almeida, R. A., Dickinson, J. E., Maybery, M. T., Badcock, J. C., & Badcock, D. R. (2010b). Visual search performance in the autism spectrum II: the radial frequency search task with additional segmentation cues. *Neuropsychologia*, 48(14), 4117–4124. https://doi.org/10.1016/j.neuropsychologia.2010.10.009
- Almeida, R. A., Dickinson, J. E., Maybery, M. T., Badcock, J. C., & Badcock, D. R. (2013). Visual search targeting either local or global perceptual processes differs as a function of autistic-like traits in the typically developing population. *Journal of Autism and Developmental Disorders*, 43(6), 1272–1286. https://doi.org/10.1007/s10803-012-1669-7
- American Psychiatric Association. (2000). *Diagnostic and statistical manual of mental disorders* (4th ed., text revision). Washington, DC: American Psychiatric Publishing.
- American Psychiatric Association. (2013). *Diagnostic and statistical manual of mental disorders* (5th ed.). Arlington, VA: American Psychiatric Publishing.
- Bölte, S., Holtmann, M., Poustka, F., Scheurich, A., & Schmidt, L. (2007). Gestalt perception and local-global processing in high-functioning autism. *Journal of Autism and Developmental Disorders*, 37(8), 1493–1504. https://doi.org/10.1007/s10803-006-0231-x
- Brian, J. A., & Bryson, S. E. (1996). Disembedding performance and recognition memory in autism/PDD. *Journal of Child Psychology and Psychiatry*, *37*(7), 865–872. https://doi.org/10.1111/j.1469-7610.1996.tb01482.x
- Brosnan, M. J., Gwilliam, L. R., & Walker, I. (2012). Brief report: the relationship between visual acuity, the embedded figures test and systemizing in autism spectrum disorders. *Journal of Autism and Developmental Disorders*, 42(11), 2491–2497. https://doi.org/10.1007/s10803-012-1505-0

- Bruyer, R., & Brysbaert, M. (2011). Combining Speed and Accuracy in Cognitive Psychology: Is the Inverse Efficiency Score (IES) a Better Dependent Variable than the Mean Reaction Time (RT) and the Percentage Of Errors (PE)? *Psychologica Belgica*, *51*(1). https://doi.org/10.5334/pb-51-1-5
- Burnette, C., Mundy, P., Meyer, J., Sutton, S., Vaughan, A., & Charak, D. (2005). Weak central coherence and its relations to theory of mind and anxiety in autism. *Journal of Autism and Developmental Disorders*, 35(1), 63–73.
- Caparos, S., Ahmed, L., Bremner, A. J., de Fockert, J. W., Linnell, K. J., & Davidoff, J. (2012). Exposure to an urban environment alters the local bias of a remote culture. *Cognition*, *122*(1), 80–85. https://doi.org/10.1016/j.cognition.2011.08.013
- Chamberlain, R., McManus, I. C., Riley, H., Rankin, Q., & Brunswick, N. (2013). Local processing enhancements associated with superior observational drawing are due to enhanced perceptual functioning, not weak central coherence. *The Quarterly Journal of Experimental Psychology*, 66(7), 1448–1466. https://doi.org/10.1080/17470218.2012.750678
- Chamberlain, R., Van der Hallen, R., Huygelier, H., Van de Cruys, S., & Wagemans, J. (2017). Local-global processing bias is not a unitary individual difference in visual processing. *Vision Research*, 141, 247–257. https://doi.org/10.1016/j.visres.2017.01.008
- Chamberlain, R., & Wagemans, J. (2015). Visual arts training is linked to flexible attention to local and global levels of visual stimuli. *Acta Psychologica*, 161, 185–197. https://doi.org/10.1016/j.actpsy.2015.08.012
- Chen, F., Lemonnier, E., Lazartigues, A., & Planche, P. (2008). Non-superior disembedding performance in children with high-functioning autism and its cognitive style account. *Research in Autism Spectrum Disorders*, 2(4), 739–752. https://doi.org/10.1016/j.rasd.2008.03.003
- Cribb, S. J., Olaithe, M., Di Lorenzo, R., Dunlop, P. D., & Maybery, M. T. (2016). Embedded figures test performance in the broader autism phenotype: A meta-analysis. *Journal of Autism and Developmental Disorders*, 46(9), 2924–2939. https://doi.org/10.1007/s10803-016-2832-3
- Damarla, S., Keller, T., Kana, R., Cherkassky, V., Williams, D., & Minshew, N. (2010). Cortical underconnectivity coupled with preserved visuospatial cognition in autism: Evidence from an

- fMRI study of an embedded figures task. *Autism Research*, *3*(5), 273–279. https://doi.org/10.1002/aur.153
- de Bildt, A., Sytema, S., van Lang, N. D. J., Minderaa, R. B., van Engeland, H., & de Jonge, M. V. (2009). Evaluation of the ADOS Revised Algorithm: The Applicability in 558 Dutch Children and Adolescents. *Journal of Autism and Developmental Disorders*, 39(9), 1350–1358. https://doi.org/10.1007/s10803-009-0749-9
- de Jonge, M., Kemner, C., & Van Engeland, H. (2006). Superior disembedding performance of high-functioning individuals with autism spectrum disorders and their parents: The need for subtle measures. *Journal of Autism and Developmental Disorders*, 36(5), 677–683. https://doi.org/10.1007/s10803-006-0113-2
- de-Wit, L., Huygelier, H., Van der Hallen, R., Chamberlain, R., & Wagemans, J. (2017). Developing the Leuven Embedded Figures Test (L-EFT): Testing the stimulus features that influence embedding. *PeerJ*, 5, e2862. https://doi.org/10.7717/peerj.2862
- de-Wit, L., & Wagemans, J. (2015). Individual differences in local and global perceptual organization.

  In J. Wagemans (Ed.), *The Oxford Handbook of Perceptual Organization* (pp. 713–735).

  Oxford, U.K.: Oxford University Press.
- Drake, J. E., & Winner, E. (2011). Realistic Drawing Talent in Typical Adults is Associated with the Same Kind of Local Processing Bias Found in Individuals with ASD. *Journal of Autism and Developmental Disorders*, 41(9), 1192–1201. https://doi.org/10.1007/s10803-010-1143-3
- Edgin, J. O., & Pennington, B. F. (2005). Spatial cognition in autism spectrum disorders: Superior, impaired, or just intact? *Journal of Autism and Developmental Disorders*, 35(6), 729–745. https://doi.org/10.1007/s10803-005-0020-y
- Evers, K., de-Wit, L., Van der Hallen, R., Haesen, B., Steyaert, J., Noens, I., & Wagemans, J. (2014).

  Brief report: Reduced grouping interference in children with ASD: Evidence from a Multiple

  Object Tracking Task. *Journal of Autism and Developmental Disorders*, 44(7), 1779–1787.

  https://doi.org/10.1007/s10803-013-2031-4

- Evers, K., Van der Hallen, R., Noens, I., & Wagemans, J. (2018). Perceptual Organization in Individuals

  With Autism Spectrum Disorder. *Child Development Perspectives*, Early view online.

  https://doi.org/10.1111/cdep.12280
- Falter, C. M., Plaisted, K. C., & Davis, G. (2008). Visuo-spatial processing in autism--testing the predictions of extreme male brain theory. *Journal of Autism and Developmental Disorders*, 38(3), 507–515. https://doi.org/10.1007/s10803-007-0419-8
- Goodenough, D. R., & Karp, S. A. (1961). Field dependence and intellectual functioning. *Journal of Abnormal*, 63(2), 241–246.
- Goodenough, D. R., & Witkin, H. A. (1977). Origins of the Field-Dependent and Field-Independent Cognitive Styles. *ETS Research Bulletin Series*, 1977(1), i-80. https://doi.org/10.1002/j.2333-8504.1977.tb01134.x
- Gotham, K., Risi, S., Pickles, A., & Lord, C. (2006). The Autism Diagnostic Observation Schedule:

  Revised algorithms for improved diagnostic validity. *Journal of Autism and Developmental Disorders*, 37(4), 613–627. https://doi.org/10.1007/s10803-006-0280-1
- Happé, F., & Frith, U. (2006). The weak coherence account: Detail-focused cognitive style in autism spectrum disorders. *Journal of Autism and Developmental Disorders*, 36(1), 5–25. https://doi.org/10.1007/s10803-005-0039-0
- Huygelier, H., Van der Hallen, R., Wagemans, J., de-Wit, L., & Chamberlain, R. (2017). The Leuven Embedded Figures Test (L-EFT): Measuring Perception, Intelligence or Executive Function?

  \*Under Review\*.
- Jolliffe, T., & Baron-Cohen, S. (1997). Are people with autism and Asperger syndrome faster than normal on the embedded figures test? *Journal of Child Psychology and Psychiatry*, *38*(5), 527–534. https://doi.org/10.1111/j.1469-7610.1997.tb01539.x
- Karp, S. A., & Konstadt, N. L. (1963). Manual for the Children's Embedded Figures Test. Palo Alto,
  CA.: Consulting Psychologists Press. Retrieved from <a href="http://psycnet.apa.org/?fa=main.doiLanding&uid=1965-01701-000">http://psycnet.apa.org/?fa=main.doiLanding&uid=1965-01701-000</a>

- Milne, E., & Szczerbinski, M. (2009). Global and local perceptual style, field-independence, and central coherence: An attempt at concept validation. *Advances in Cognitive Psychology*, 5, 1–26. https://doi.org/10.2478/v10053-008-0062-8
- Mottron, L., Dawson, M., Soulieres, I., Hubert, B., & Burack, J. A. (2006). Enhanced perceptual functioning in autism: An update, and eight principles of autistic perception. *Journal of Autism and Developmental Disorders*, *36*(1), 27–43. https://doi.org/10.1007/s10803-005-0040-7
- Muth, A., Hönekopp, J., & Falter, C. M. (2014). Visuo-spatial performance in autism: A meta-analysis.

  \*\*Journal of Autism and Developmental Disorders, 44(12), 3245–3263.\*\*

  https://doi.org/10.1007/s10803-014-2188-5
- Navon, D. (1977). Forest before trees: The precedence of global features in visual perception. *Cognitive Psychology*, *9*, 353–383.
- Palmer, S. E. (1999). Vision Science: Photons to Phenomenology. MIT Press.
- Panton, K. R., Badcock, D. R., & Badcock, J. C. (2016). A meta-analysis of perceptual organization in schizophrenia, schizotypy, and other high-risk groups based on variants of the Embedded Figures Task. *Frontiers in Psychology*, 7, 237. https://doi.org/10.3389/fpsyg.2016.00237
- Rao, R. P., & Ballard, D. H. (1999). Predictive coding in the visual cortex: a functional interpretation of some extra-classical receptive-field effects. *Nature Neuroscience*, 2(1), 79–87. https://doi.org/10.1038/4580
- Richardson, J. A., & Turner, T. E. (2000). Field Dependence Revisited I: Intelligence. *Educational Psychology*, 20(3), 255–270. https://doi.org/10.1080/713663747
- Ring, H. A., Baron-Cohen, S., Wheelwright, S., Williams, S. C. R., Brammer, M., Andrew, C., & Bullmore, E. T. (1999). Cerebral correlates of preserved cognitive skills in autism. *Brain*, 122(7), 1305–1315. https://doi.org/10.1093/brain/122.7.1305
- Roberge, J. J., & Flexer, B. K. (1981). Re-Examination of the Covariation of Field Independence, Intelligence and Achievement. *British Journal of Educational Psychology*, *51*(2), 235–236. https://doi.org/10.1111/j.2044-8279.1981.tb02478.x
- Roeyers, H., Thys, M., Druart, C., De Schryver, M., & Schittekatte, M. (2011). SRS Screeningslijst voor autismespectrumstoornissen. Amsterdam, Nederland.

- SAS University Edition. (2013). (Version 9.4). Cary, NC, USA: SAS Institute Inc.
- Sattler, J. M. (2001). Assessment of Children: Cognitive Applications, Fourth Edition (4 edition). San Diego: Jerome M Sattler.
- Shah, A., & Frith, U. (1983). An islet of ability in autistic children: A research note. *Journal of Child Psychology and Psychiatry, and Allied Disciplines*, 24(4), 613–620.
- Shah, A., & Frith, U. (1993). Why do autistic individuals show superior performance on the block design task? *Journal of Child Psychology and Psychiatry*, 34(8), 1351–1364. https://doi.org/10.1111/j.1469-7610.1993.tb02095.x
- Simmons, D., Robertson, A. E., McKay, L., Toal, E., McAleer, P., & Pollick, F. (2009). Vision in autism spectrum disorders. *Vision Research*, 49(22), 2705–2739. https://doi.org/10.1016/j.visres.2009.08.005
- Spencer, M. D., Holt, R. J., Chura, L. R., Calder, A. J., Suckling, J., Bullmore, E. T., & Baron-Cohen, S. (2012). Atypical activation during the Embedded Figures Task as a functional magnetic resonance imaging endophenotype of autism. *Brain: A Journal of Neurology*, *135*(11), 3469–3480. https://doi.org/10.1093/brain/aws229
- Stoesz, B. M., Jakobson, L. S., Kilgour, A. R., & Lewycky, S. T. (2007). Local Processing Advantage in Musicians: Evidence from Disembedding and Constructional Tasks. *Music Perception: An Interdisciplinary Journal*, 25(2), 153–165. https://doi.org/10.1525/mp.2007.25.2.153
- Van der Hallen, R., Evers, K., Boets, B., Steyaert, J., Noens, I., & Wagemans, J. (2016). Visual search in ASD: Instructed versus spontaneous local and global processing. *Journal of Autism and Developmental Disorders*, 46(9), 3023–3036. https://doi.org/10.1007/s10803-016-2826-1
- Van der Hallen, R., Evers, K., Brewaeys, K., Van den Noortgate, W., & Wagemans, J. (2015). Global processing takes time: A meta-analysis on local–global visual processing in ASD. 

  \*Psychological Bulletin, 141(3), 549–573. https://doi.org/10.1037/bul0000004
- Van der Hallen, R., Evers, K., de-Wit, L., Steyaert, J., Noens, I., & Wagemans, J. (2015). Multiple object tracking reveals object-based grouping interference in children with ASD. *Journal of Autism and Developmental Disorders*, 1–9. https://doi.org/10.1007/s10803-015-2463-0

- Wagemans, J. (2018). Perceptual organization. In J. T. Wixted (Series Ed.) & J. Serences (Vol. Ed.). In

  The Stevens' Handbook of Experimental Psychology and Cognitive Neuroscience: Vol. 2.

  Sensation, Perception & Attention (Chapter 18, pp. 803-872). Hoboken, NJ: John Wiley & Sons, Inc.
- Wagemans, J., Elder, J. H., Kubovy, M., Palmer, S. E., Peterson, M. A., Singh, M., & von der Heydt,
  R. (2012). A century of Gestalt psychology in visual perception: I. Perceptual grouping and
  figure–ground organization. *Psychological Bulletin*, 138(6), 1172–1217.
  https://doi.org/10.1037/a0029333
- Wechsler, D. (1992). WISC-III-NL / Wechsler Intelligence Scale for Children-III. New York:

  Psychological Corporation.
- Witkin, H., Dyk, R. B., Faterson, H. F., Goodenough, D. R., & Karp, S. (1962). *Psychological differentiation: Studies of development*. New York: John Wiley & Sons, Inc.
- Witkin, H., Oltman, P., Raskin, E., & Karp, S. (1971). *A Manual for the Embedded Figures Test*. Palo Alto, CA.: Consulting Psychologists Press.

Table 1

Table 1. Participant Characteristics

	ASD (17M:4F) M	SD	TD	SD	Two-sided t test p-value
			(13M:8F)		
			М		
Age	12.54	1.64	11.71	1.26	.07
Verbal IQ	99	14.65	98	13.80	.77
Performance IQ	105	15.47	101	11.46	.40
SRS	80.05	15.46	53.05	12.19	<.0001
ADOS	9.67	2.37			

<sup>\*</sup>Note. SRS data of one participant with ASD and of two TD participants is missing.

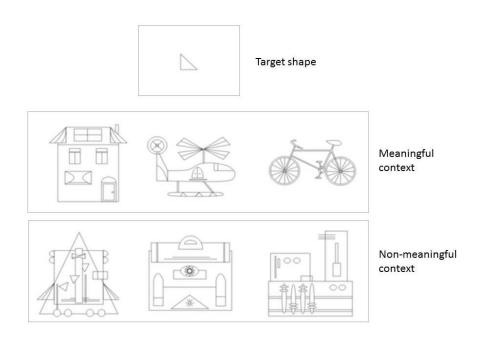


Figure 1. Example trial of M-EFT with meaningful and non-meaningful contexts (only one of both contexts shown in each actual trial). The correct answer is the context presented on the left (randomized in the actual trials).

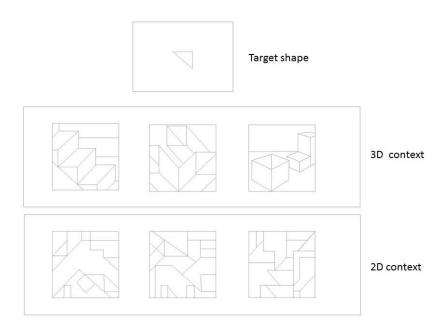


Figure 2. Example trial of D-EFT with 3D and 2D contexts (only one of both contexts shown in each actual trial). The correct answer is the context presented on the left (randomized in the actual trials).

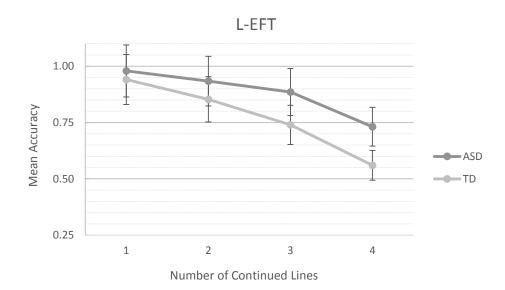


Figure 3. Mean accuracy by number of continued lines for both the ASD and TD participant group. Error bars represent standard error of the mean (SEM).

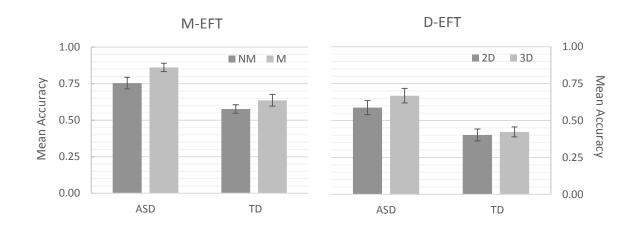


Figure 4. Mean accuracy for the non-meaningful (NM) and meaningful (M) condition of the M-EFT and two-dimensional (2D) and three-dimensional (3D) condition of the D-EFT task for the ASD and TD group. Error bars represent standard error of the mean (SEM).

## SUPERIOR DISEMBEDDING IN CHILDREN WITH ASD:

## NEW TESTS USING ABSTRACT, MEANINGFUL, AND 3D CONTEXTS

Ruth Van der Hallen<sup>1, 2, 3, 4</sup>,

Rebecca Chamberlain<sup>1, 5</sup>,

Lee de-Wit<sup>5</sup>,

Johan Wagemans<sup>1, 3</sup>

- (1) Laboratory of Experimental Psychology, Department of Brain and Cognition, KU Leuven, Belgium;
- (2) Child and Adolescent Psychiatry, Department of Neurosciences, UPC-KU Leuven, Belgium;
- (3) Leuven Autism Research (LAuRes), KU Leuven, Belgium;
- (4) Cognitive Aspects of Psychopathology, Department of Psychology, Education & Child Studies, Erasmus University Rotterdam, Rotterdam, 3062 PA, The Netherlands;
- (5) Institute of Continuing Education, Madingley Hall, University of Cambridge, UK;
- (6) Cognition and Language Sciences, Chandler House, University College London, UK.

Acknowledgements: The authors would like to thank all participants, their families, the Leuven Autism Research consortium and the Expertise Centre for Autism for their time and contribution to this research. We would also like to thank Lisa Lemmens, Melissa Packet, Sofie Prikken and Melissa Vanhalst for their help with the data collection. This research was funded by a Methusalem grant awarded to Johan Wagemans by the Flemish Government (METH/14/02). Conflict of interest statement: No conflicts declared.

Correspondence concerning this article should be addressed to Ruth Van der Hallen, Cognitive Aspects of Psychopathology, Department of Psychology, Education & Child Studies, Erasmus University Rotterdam, Rotterdam, 3062 PA, Netherlands, E-mail: vanderhallen@essb.eur.nl